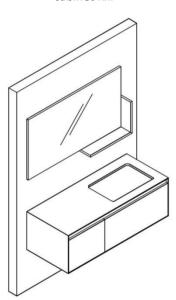
1. Carrier is mounted on the wall with specified

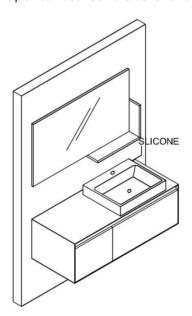


dimension.

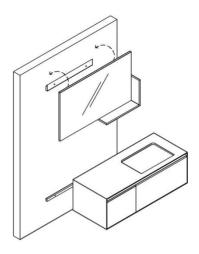
3. Place the cabinet to wall as balanced. Install the iron hanger to the wall and cabinet to make the cabinet fix.

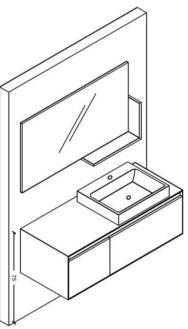


5. Fill up silicon between the bench and wall



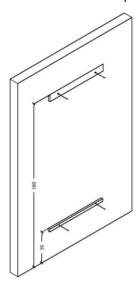
2 Hang the upper unit and sink cabinet.





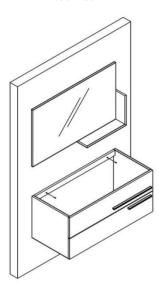


1. Carrier is mounted on the wall with specified

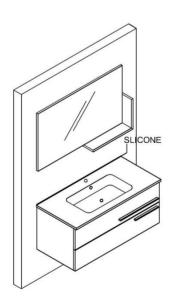


dimension.

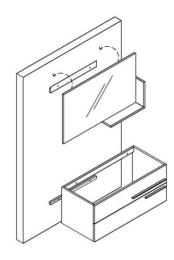
3. Place the cabinet to wall as balanced. Install the iron hanger to the wall and cabinet to make the cabinet fix.

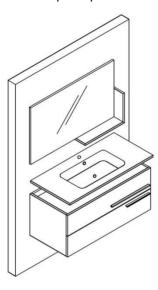


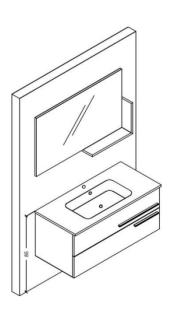
5. Fill up silicon between the bench and wall.



2. Hang the upper unit and sink cabinet.

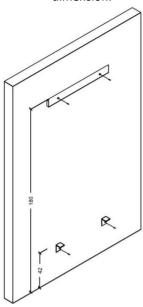




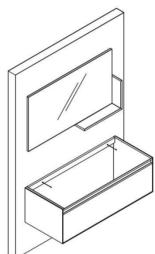




1 Carrier is mounted on the wall with specified dimension.

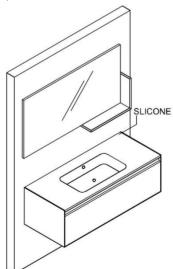


3. Place the cabinet to wall as balanced. Install the iron hanger to the wall and cabinet to make the

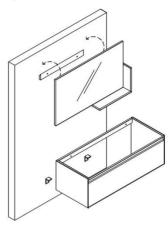


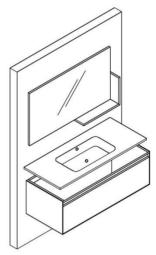
cabinet fix .

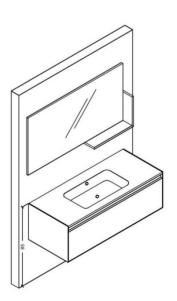
5. Fill up silicon between the bench and wall.



2. Hang the upper unit and sink cabinet.

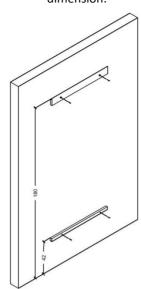




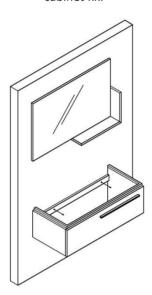




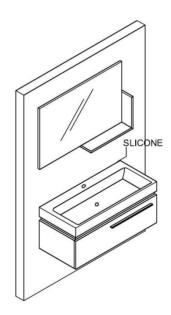
1. Carrier is mounted on the wall with specified dimension.



3. Place the cabinet to wall as balanced. Install the iron hanger to the wall and cabinet to make the cabinet fix.



5. Fill up silicon between the bench and wall



2. Hang the upper unit and sink cabinet.

